

City of Lincoln Council Decarbonisation Strategy and Action Plan

Responding to the Climate Emergency

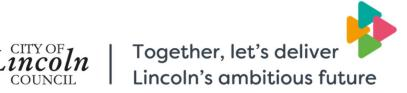
2021-2025



Lincoln COUNCIL Together, let's deliver

Introduction:	What does carbon neutrality mean?	2					
	What is a Decarbonisation Plan?	2					
	Scope of the Decarbonisation Plan.	2					
Climate change and the need for decarbonisation.							
City of Lincoln council's Climate and Environmental Emergency Declaration.							
Vision 2025 Strate	egic Plan.	5					
Lincoln 2030 A Cli	mate Action Plan	7					
Building on Succes	ss – What have we already achieved?	8					
Carbon Reduction	Pathways	11					
Decarbonisation /	Action Plan 2021-2026	14					





Introduction

What does carbon neutrality mean?

Carbon neutrality means reducing net emissions by at least 95% of 2008 levels, there may be a residual 5% of emissions that is not technically feasible to eliminate by 2030. The UK Government ambition is for carbon neutrality across the entire UK public sector, i.e. some public sector organisations may be able to achieve negative emissions, to balance out unavoidable emissions in other organisations. Our contribution to this ambition will reflect future UK Government guidance.

What is a Decarbonisation Plan?

The purpose of a Decarbonisation Plan is to describe how the City of Lincoln Council intends to replace fossil fuel reliant systems with low carbon alternatives (e.g. Electric Vehicles, renewable energy). To meet the challenge of net zero, the Council will need to decarbonise its buildings and transport over the next 10 years.

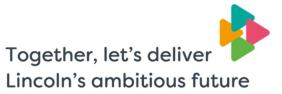
The Plan describes the current state of the Council's energy use and its plans for reducing and/or decarbonising its energy use. The plan outlines what the Council has already done, what it is currently doing, what it plans to do in the future. The plan explains what actions are going to be taken, over what timescales, and the intended outcomes.

Scope of the Decarbonisation Plan

The Plan looks at emissions that are in our direct control, i.e. the Council's transport fleet or how we heat our buildings, as well as the services that the Council provides such as managing parks and open spaces or waste collection.

We recognise that some elements of our emissions are not solely in our direct control and/or will require additional support to achieve, e.g. the availability of low carbon technology and decarbonisation of the power grid. We understand that the council's direct CO₂e emissions made up less than 1% of Lincoln's total CO₂e emissions. Therefore we will seek to collaborate with partners and advocate for actions in these areas. The Council are working closely with the Lincoln Climate Commission to produce the Lincoln 2030 Climate Action Plan Action Plan which outlines citywide challenges, opportunities and actions that collectively going to achieve a net zero Carbon target for Lincoln by 2030.





Climate change and the need for decarbonisation

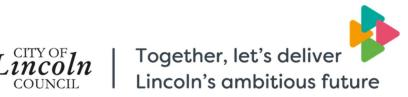


Source: NASA Climate Change

In 2015 the UK government joined an overwhelming majority of countries from around the world by signing the Paris Agreement. This consensus acknowledged the scientific advice and evidence of thousands of the world's best climate scientists and the need to ensure the average temperature of the earth's surface warms by no more than 1.5oC from the earth's temperature in approximately 1850-1900 (pre-industrial levels). The earth's average temperature is currently approximately 15oC. This shows why the constant human activity which causes additional increases to the global average temperature (in addition to any irregular but essential natural events that have a warming effect e.g. volcanic eruptions) must be addressed by mankind's next evolution to a new low carbon age.

Reducing emissions to safe levels can be done with existing technologies and knowledge. Governments know the cost and risk of inaction far outweighs the cost of action. After advice from the Committee on Climate Change, the UK government amended the Climate Change Act and made reaching a target of 'net zero' emissions by 2050 a binding target.





City of Lincoln Council's Climate and Environmental Emergency Declaration

On the 23rd of July 2019 CoLC's Full Council unanimously resolved that, This Council;

- Acknowledge the reality of the climate and environmental crises and commits to urgent emergency action.
- Join with Parliament and other Councils in declaring a Climate and Environment Emergency, and commit to the vision of a carbon neutral LINCOLN by 2030 at the latest.
- Sign up to a science based carbon reduction target that is consistent with achieving the Paris Agreement of no more than 1.5oC global temperature increase.
- Call on central government to provide the funding and powers to make this possible, and ask local MPs to lobby government to achieve this.
- Call on Lincolnshire County Council to cooperate with the City and District Councils to enable the City & District Councils to deliver on the carbon neutral vision by 2030, especially in such critical areas as highways & transport, energy, waste, food and health & wellbeing.
- Work with partners in the area to deliver carbon reductions and support environmentally sustainable industry, business & employment.
- Ask the Lincoln Climate Commission to consider ways of involving all interested people to have a voice through a citizens assembly or something that serves this purpose.
- Facilitate the work of a Lincoln Climate Commission to drawn upon expertise in the community (industry, commerce, education, health etc.) and general public, to devise a carbon reduction road map with staged targets and policies consistent with carbon neutrality by 2030, and bring a report to the Council's Executive as soon as practicable.

The CoLC Decarbonisation Strategy covers all the Council's commitments within the declaration and a more detailed update on progress can be found in the Decarbonisation Progress Report, providing a quarterly update on progress for all actions set out in this strategy.



CITY OF IN Together, let's deliver Lincoln's ambitious future

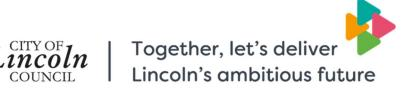
Climate Emergency Actions

Since declaring a Climate Emergency the City of Lincoln Council have:-

- Published an Environmental Policy which is reviewed annually and available on the council's website. The policy sets out how the council are committed to include the climate emergency in all local authority decisions and actions.
- Prepared and published the CoLC's Decarbonisation Strategy and Action Plan which is reviewed annually by the Performance Scrutiny Committee and actions are updated guarterly.
- Worked with the Lincoln Climate Commission to produce the Lincoln 2030 Climate Action Plan and live Journey to Net Zero table of actions which is • updated by the commission on a regular basis to capture citywide actions to address climate change. These documents are available on the City Council and Lincoln Climate Commission websites.
- Worked with Lincolnshire County Council to set out the policies and plans needed to tackle transport emissions in the Lincoln Transport Strategy and • Local Transport Plan. The City of Lincoln Council attend the Lincoln Transport Strategy Board, working with local stakeholders to deliver the strategy.

In 2023 the council joined forces with Local Motion and the University of Lincoln to hold a series of public engagement events and climate assembly sessions to enable the community to be involved in climate decision making. We are also working with our partners on the climate commission to finalise and publish the Lincoln Climate Resilience and Adaptation Strategy in Summer 2023.





Vision 2025 Strategic Plan

Let's Address the Challenge of Climate Change

Vision 2025 is a five-year plan, based on many conversations we have had with members of the public and our partners. The plan sets out in some detail what we think needs to be done to deal with the most pressing issues we face in Lincoln. Our plans aspire to achieve a dynamic, resilient, inclusive and carbon neutral city, but importantly as well, to have Lincoln as a place of advanced social progress, with a high degree of social cohesion, a city of cultural, generational and ethnic diversity. Having declared a climate emergency in 2019, Vision 2025 places a new focus on this priority as a key element of the council's strategic plan.

A Climate Challenge taskforce has been set up to deliver the following climate aspirations:-

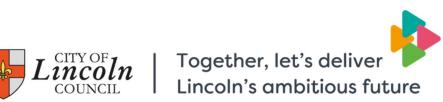
- Let's ensure our development approach reduces our carbon footprint
- > Let's set the Lincoln standard for sustainable zero carbon development
- > Let's make walking, cycling and the use of public transport the best and favourite way to move around Lincoln
- > Let's ensure the city's infrastructure is fully adaptable and resilient to the challenges of climate change
- > Let's make our existing housing and business premises energy efficient

The taskforce is made up of officers representing all Directorates and service areas within the council with responsibility for environmental management, business support, property management, air quality, planning policy, communications, procurement and climate change.

This Decarbonisation Plan sets out how the Council intends to achieve some of its climate aspirations.

vision-2025-strategic-plan (lincoln.gov.uk)





Lincoln 2030 - A Climate Action Plan

We know that we cannot address the climate emergency with a single idea. The City of Lincoln Council are part of The Lincoln Climate Commission, which aims to bring together minds, perspectives and expertise across disciplines and communities to foster the innovation needed to face the world's greatest challenge. To learn more about The Lincoln Climate Commission and how you can get involved by visiting the website at lincolnclimate.org.uk or follow the commission on social media #lincolnclimate.

Lincoln 2030 Climate Action Plan

To become a net zero carbon City by 2030 we need to make changes to our daily lives to reduce emissions, particularly from transport, energy use and the everyday items we all consume. No single organisation can directly influence all the emissions within the Lincoln area; the success of a Lincoln 2030 Climate Action Plan, produced by the Lincoln Climate Commission, will be down to all of us. You can find Lincoln 2030 on the commission and council's websites.

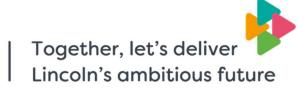


Lincoln's Journey to 2030 accompanies the Lincoln 2030 Climate Action Plan and provides further details on the objectives, actions and tables for each net zero carbon pathway. This is a live document, updated by members of the Lincoln Climate Commission on a regular basis.

#Climate Hope Lincoln was launched by the Lincoln Climate Commission and Local Motion in June 2023 to establish a stronger network across a range of individuals and organisation to coordinate climate campaigns and engagement across this city in an attempt to reach a wider audience. As part of Great Big Green week we hosted a range of events and activities to paint Lincoln green, this was launched by holding a flash dance on Lincoln High Street.

Reviewed and updated July 2023 by Kate Bell





Building on success

What we have already achieved

We have a strong track record of delivering emission reductions and financial savings. We have been monitoring our green house gas emissions from our own operations since 2010 using the Environmental Reporting Guidelines from Department for Environment, Food and Rural Affairs (DEFRA)¹ There have been significant reductions in emissions over time against both the target and business as usual (BAU) scenarios. Since 2008/9 the Council's Green House Gas emissions have reduced by 36% and the current reduction trend sets a solid foundation upon which to aim for carbon neutrality. Due to changes in the Council's operations and services we set a new baseline year in 2018/19, since then CO2e emissions have reduced by 31% overall.

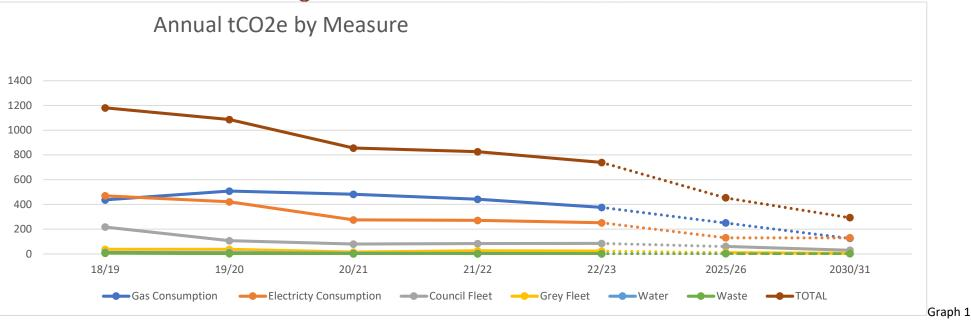
The graph below shows that the council's green house gas emissions (GHG), measured as **Carbon Dioxide equivalent (CO**²**e**)², have reduced in all council buildings since 2008, public buildings have been slowest to reduce due to a significant increase in gas consumption at the Council's Crematorium between 2018/19 and 2019/20. In 2022 the Council's 50 year old Crematorium underwent a refurbishment, installing new low carbon cremators and a range of energy efficiency measures which have significantly reduced the council's overall CO₂e emissions.

¹ Environmental Reporting Guidelines (publishing.service.gov.uk)

² Emissions data includes all greenhouse gas emissions and not just carbon dioxide. 'Carbon dioxide equivalent' (CO2 e) is a term for describing different greenhouse gases in a common unit. For any type and quantity of greenhouse gas, CO2 e signifies the amount of carbon that would have an equivalent warming impact.



Together, let's deliver Lincoln's ambitious future



Some examples of successes we have had in reducing our carbon footprint to date include:

- An Environmental Management System to record monitor and identify opportunities to reduce the council's emissions produced directly or indirectly from gas, electricity, waste, waste and vehicle fuel.
- Replacing some of our IT servers with virtual servers significantly reducing electricity consumption.
- LED lighting and sensor controls in our MSCPs and offices.
- Electric fleet vans and recharge points in six council managed car parks.
- Solar thermal and PV projects on seven housing sites and four Council buildings.
- Rainwater harvesting, solar thermal hot water and ground source heat pumps at Yarborough sports pavilion.
- New Transport Hub completed in 2018, designed to absorb thermal heat and natural ventilation and shading to prevent overheating with on site Solar PVs.



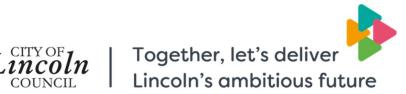
Together, let's deliver Lincoln's ambitious future



Parking Services Electric Van

Photovoltaic Panels on the roof of City Hall





In 2020 the Council undertook an independent audit of its Environmental Management System. An environmental management system (EMS) is "a system and database which integrates procedures and processes for training of personnel, monitoring, summarizing, and reporting of specialized environmental performance information to internal and external stakeholders of a firm".³

Having a recognised EMS accreditation demonstrates a continued environmental commitment to residents, contractors, suppliers, the wider business community and voluntary & community groups. In September 2020 Investors in the Environment announced that the City of Lincoln Council has achieved the Silver level accreditation with a score of 74%. In September 2021 the Council demonstrated significant improvements and were awarded a Green Award with a score of 94% and an 'Overall Outstanding Achiever Award.' The Council were able to maintain their Green Award in October 2022 with a score of 85%.





Overall Outstanding Achiever 2021



³ Sroufe, Robert. "Effects of Environmental Management Systems on Environmental Management Practices and Operations." Production and Operations Management. 12-3 (2003): 416-431





Carbon Reduction Pathways – What are we doing now?

The Council has set an ambitious target to be net zero carbon in all its buildings operations and services by 2030. In order to achieve this ambition it is necessary to break decarbonisation down into six manageable pathways to identify the key actions required.

Decarb	What does this cover?	%
Pathway		CO2e
Electricity	This transition is now well underway, with the grid becoming increasingly green as a variety of forms of renewable power are installed (solar, wind, hydro). Energy efficiency is also improving, with the council making substantial investments in energy efficiency throughout its buildings. Low carbon electricity will also play a key area in decarbonising other areas such as heating and transport, placing pressure on supply.	34%
Heat	Decarbonising space and water heating (and cooling) in CoLC's buildings will be part of a wider transition away from a national heating system based on a standardised gas grid. It is very early in this transition but it seems clear that the switch will not be to a single technology, but involve a range of alternatives such as district heating networks, heat pumps, hydrogen and solar thermal to fit local circumstances.	51%
Transport	Direct transport includes all work related travel by ColC employees, whether in their own, or in CoLC fleet, vehicles or by public transport. This also overs indirect transport such as the refuse feet vehicles owned and operated by a contractor to deliver a council service.	15%
Waste	This pathway focuses on waste from council offices and depots as well as waste generated by the public at council owned and managed sites such as Hartsholme County Park. Public behaviour has a large impact on the volume and type of waste entering our waste system. Not just at the point of waste disposal, but in consumer choices made prior to this. Waste that is not recycled is converted to energy, at the Energy from Waste facility at North Hykeham.	0.1%
Water	Water is used on council sites for drinking and cleaning, the supply and treatment of water have a carbon impact. Due to the small volumes of water used at council office sites this is the lowest of the utility emissions. However we are working with our partners to identify opportunities to reduce water consumption at community and leisure sites across the city as they use larger quantities of water.	0.2%
Built Environment	The Council has some influence on Lincoln's built environment, through the building, renovation, repair and remodelling of over 7000 council homes as well as a new build programme to increase the provision of affordable housing. The Council is also the Planning Authority for Lincoln and has a joint Central Lincolnshire Local Plan with an ability to influence carbon neutral planning policy.	Captured in Citywide CO2e



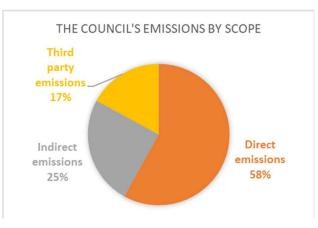
CITY OF
IncolnTogether, let's deliverCOUNCILLincoln's ambitious future

Natural	There are 47 Local Wildlife Sites, making up 740 hectares and account for 21% of the land in the City of Lincoln administrative	-2%
Environment	boundary. The natural environment plays an important role in decarbonisation, removing emissions from the atmosphere, these	
	negative emissions are crucial to achieving carbon neutrality. In addition, as land owner the council is responsible for substantial	
	carbon stocks already captured, grasslands, wetlands, trees and soil are the main natural carbon stores in the city.	

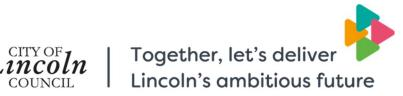
The Council's emissions are calculated depending on whether they are classed as scope 1, 2 or 3.

- Scope 1 covers emissions from sources that an organisation owns or controls directly for example from burning fuel in our gas boilers. ٠
- Scope 2 are emissions that a company causes indirectly and come from where the energy it purchases and uses is produced. For example, ٠ the emissions caused when generating the electricity that we use in our buildings would fall into this category.
- Scope 3 encompasses emissions that are not produced by the company itself and are not the result of activities from assets owned or ٠ controlled by them, but by those that it's indirectly responsible for up and down its value chain. An example of this is when we buy, use and dispose of products from suppliers.

The pie chart shows the breakdown of the council's 22/23 scope 1,2 and 3 emissions the council monitors and has set carbon reduction targets. The following action plan breaks down the emissions.







Decarbonisation Action Plan 2021-2026

Electricity – Council Buildings

In 2022/23, the Council consumed 460,824 kWh of electricity in its operated buildings. These emissions calculated for electricity generation are associated with the generation, and transmission and distribution of electricity and are scope 2 emissions. Scope 2 emissions are indirect GHG emissions associated with the purchase of electricity, steam, heat, or cooling. Although scope 2 emissions physically occur at the facility where they are generated, they are accounted for in the Council's GHG inventory because they are a result of the Council's energy use.

First and foremost, this should be reduced through energy efficiency measures. However the emission factor for purchased electricity is reducing as conventional power generation from coal and gas is replaced by low-carbon generation (e.g. from renewables and nuclear). This will result in reduced emissions, even during a business as usual approach.

As the carbon intensity of electricity reduces it will become more beneficial in terms of emissions to use electricity as a fuel in the place of gas, diesel etc. This electrification of heating and transport sectors will likely cause this electricity consumption to increase by 2030.

Overall target to reduce CO²e emissions from electricity by 52% by 2025. Aspirational target to reduce CO²e by 90% by 2030, more detailed plans to be included in the next Decarbonisation Plan (2025-2030)

Target 5% Green House Gas emissions (CO²e) Annual percentage reduction of CO²e since 2018 - 9.6% Total reduction since 2018 – 48%





Council Buildings							
Year		Kg CO2 e		Total Percentage Reduction/Increase on baseline (+/-)			
18/19 Baseline 175,037							
19/20		158,773		-10%			
20/21		110,475		-37%			
21/22		93,049		-47%			
22/23		90,870		-48%			
						-	
Priority	Actions	Measure	Target and	RAGB	Outcome	Responsible	
Objective			Timescale			service area	



Together, let's deliver T Lincoln's ambitious future



1.1	Transition to	Reduce the number of IT	Carbon	1750kg Co2e	Blue	Reduce electricity demand	Fraser Trickett,
	new	Servers	Dioxide	(10%) reduction by		from IT servers and air	Organisational
	workstyles and		equivalent	March 2022.		conditioning.	Change
	agile working	Reduce the Air	(CO2e)				Lead.(1FTE)
	practices	Conditioning in the	emissions	TARGET ACHIEVED		Reduce office space and	/Agile Working
		server room.		21004kgCO2e		improving energy	Group
				(12%) reduction		efficiency.	
		Roll out new ICT devises		attributed to agile			
		to teams for remote		working practices		Reduce the Council's	
		working.				overall CO ₂ e emissions.	
				PROJECT			
		Transforming the way		COMPLETE			
		we work through the					
		new workstyles – making					
		more efficient use of our					
		assets.					
1.2	Switch to	Upgrade meters	Number of	100% completion	Blue	AMRs help with more	Kate
	Automated		sites with	by June 2022		accurate recording and	Bell/Martin
	Meter		AMR			monitoring of energy	Kerrigan,
	Readings					consumption and CO2	Property
	(AMR)					emissions. This helps	Service
						identify any variation on	Manager with
						energy consumption and	support form
						enable planned energy	individual site
						efficiency measures.	



Together, let's deliver Lincoln's ambitious future

						Improve electricity consumption recording and monitoring	responsible officers.
1.3	LED lighting and motion sensors in all council buildings.	Replace T5 lighting with LED and fit motion sensors in communal areas	Electricity consumptio n and CO2 emissions	4% CO2e reduction on baseline	Green	Replace all internal and external lighting with LED	Martin Kerrigan, Property Services Manager
1.4	Procure 100% clean energy by 2030 at the very latest.	Review cost of green electricity supply when contract is due for renewal in 2023. Due to the additional internal cost associated with this project approval would have to be secured before proceeding.	CO2 emissions	100% switch by 2030	Amber	On hold due to procurement exercise for new energy supplier. Currently 42% of electricity from the National Grid is produced from renewable sources. Target 2030 to 100% renewable electricity through energy contracts.	Heather Carmichael, Procurement Manager and Kate Bell Climate Change Manager
1.5	Consider opportunities for renewable energy generation	Review opportunities for onsite renewable energy generation. External Funding would need to be secured from the Public sector decarbonisation Fund or	Electricity generation and CO2e	5% of electricity generated on site by 2025 20% by 2030	Green	Current onsite renewable energy reduces the council's CO2 by 9 tonnes a year	Kate Bell/Martin Kerrigan, Property Service Manager with support from individual site



Lincoln | Together, let's deliver Lincoln's ambitious future

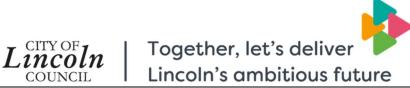
		a Local Climate Bond for this project to proceed.					responsible officers.
1.6	Deliver a staff awareness programme on saving energy.	Intranet messages. Laminated or framed notices in shared areas/offices. A1 Poster in stairways Publish a net zero carbon sharepoint site	Electricity generation and CO ₂ e	1% reduction of CO2e	Green	Engage staff in net zero programme Reduce electricity consumption. Achieve behavioural change.	Kate Bell/Sam Redgate Large (0.2 FTE)

Electricity - Public Buildings

In 2022/23, the Council consumed 817,216 kWh of electricity in council owned public buildings. These emissions calculated for electricity generation are associated with the generation, and transmission and distribution of electricity and are scope 2 emissions.

First and foremost, this should be reduced through energy efficiency measures. However the emission factor for purchased electricity is reducing as conventional power generation from coal and gas is replaced by low-carbon generation (e.g. from renewables and nuclear). This will result in reduced emissions, even during a business as usual approach.





As the carbon intensity of electricity reduces it will become more beneficial in terms of emissions to use electricity as a fuel in the place of gas, diesel etc. This electrification of heating and transport sectors will likely cause this electricity consumption to increase by 2030.

Overall target to reduce CO2 emissions from electricity by 52% by 2025. Aspirational target to reduce CO2e by 90% by 2030, more detailed plans to be included in the next Decarbonisation Plan (2025-2030)

Annual percentage reduction of Green House Gas emissions since 2018 - 9.4% Annual Target – 5% CO²e Total CO²e reduction since 2018 – 47%

Year	•		Kg CO2 e				Total Percentage +/-		
18/1	.9 Baseline		301,4	301,454					
19/2	20		269,579				- 11%		
20/2	20/21			307			- 36%		
21/2	22		180,9	933			- 40%		
22/2	22/23			174			- 47%		
2.1	Priority Objective	Actions		Measure	Target and	RAG	Outcome	Responsible service area	
	-				Timescale				
	Crematorium	Install internal and		Electricity	20% CO2e	Blue	Improve quality of the	Maria Clayton,	
	Refurbishment	nent external LED lighting and		consumption	reduction		lighting, reduce electricity	Major	
	PIR sensors as part of		the	he and CO2 (7831kg			demand and carbon	Developments	
				emissions	CO2e)				




Together, let's deliver Lincoln's ambitious future

	building and car park		from		Target Exceeded - 34%)
	refurbishment.		electricity		reduction achieved in	
			consumpti		2023.	
			on on site			
			baseline			
			by			
			2022/23.			
Central Market	Decarbonisation project	Electricity	Expected	Green	Due to the replacement of	Maria Clayton,
refurbishment	including installation new	consumption	to remain		gas heating with Air	Major
	lighting and air source	and CO2	the same		Source Heat Pumps	Developments
	heat pumps, double	emissions	due to		(ASHPs). There is likely to	
	glazed windows and		ASHP but		be an increase in	
	improve fabric efficiency.		achieve		electricity but overall a	
			carbon		decrease in CO2e.	
			savings for			
			gas		Central Market due to	
					reopen in November	
					2023.	
Decarbonisatio	Prepare Decarbonisation	Carbon Dioxide	52% by	Green	Achieve net zero for all	Martin Kerrigan,
n of council	Plans	equivalent	2025		public buildings by 2030	Property services
owned public		(CO ₂ e)				/ Kate Bell,
buildings.	Secure capital funding for		90% by			Climate Change.
	delivery of		2030			
	decarbonisation projects					
	by 2030					
Hartsholme	Prepare a feasibility Study	Electricity	TBC on	TBC	Improve the thermal	Community
Country Park	to identify energy	consumption	completio		comfort and efficiency of	services TBC
Restoration	efficiency measures for	and CO2	n of		existing office space and	
	existing office and visitor	emissions			visitors centre. Improve	



Together, let's deliver Lincoln's ambitious future

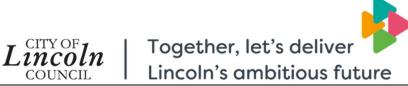


centre and opportunities feasibility the visitor experience to for renewable energy. Study the park. There has been a 14% reduction in electricity consumption for the visitors centre, but this is due to reduced usage indoors and the café only serving food outside. Activities generally taking place outside.

Heat – Public and Council Buildings

Gas is required for space and water heating in buildings, this is a scope 1 emissions. Scope 1 emissions are direct greenhouse (GHG) emissions that occur from sources that are controlled or owned by the Council (e.g., emissions associated with fuel combustion in boilers, furnaces, vehicles)





The Council consumed 2,090,224 kWh of gas in 2022/23, 44% of which was in Council office buildings. As the national grid decarbonises, it is recommended that heat sources are electrified where possible (e.g. through the installation of heat pumps). The Council are committed to installing electric heating for all new council buildings to a high energy efficiency performance or operationally net zero standard. For existing buildings, where possible a fabric first approach should be taken and retrofit actions should be performed to reduce heat loss and drafts before electrification.

Overall target to reduce CO²e emissions from electricity by 43% by 2025. Aspirational target to reduce CO²e by 90% by 2030, more detailed plans to be included in the next Decarbonisation Plan (2025-2030)

Annual target 2%

Annual percentage reduction of Green House Gas emissions since 2018 - 3.4% Total reduction since 2018 – 17%

	Year		Kg CO2 e		Total Percentage	e +/-			
	18/19 Baseline	18/19 Baseline							
	19/20 20/21		529,591 541,466		- +14% - +16%				
	21/22	21/22		461,615 - +1%					
	22/23		376,240		17%				
	Priority Objective	Priority Objective Actions		Measure	Target and Timescale	Outcome	RAG	Responsible service area	
3.1	Crematorium low carbon refurbishment	Construct new plant ro new fuel efficient crem heat recover unit.	-	kgCO ² e	10% reduction of CO ² e on site baseline by	Target Exceeded 22% reduction achieved in 21/22	Blue	Maria Clayton, Project	
					2021/22			Manager	



 L_{incoln}^{CITYOF} | Together, let's deliver

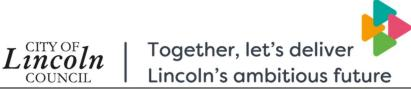
		COUNCIL	l Lincoln's	ambitious f	uture		
3.2	Central Market	Complete feasibility study and	kgCO ² e	100%	To replace gas	Green	Maria
	Decarbonisation	secure planning permission.		reduction of	heating with a low		Clayton.
				CO ² e from gas	carbon heating		
		Deliver Decarbonisation Plans		heating in	system.		
		including insulation, double		2023/24			
		glazing, new extension, and low		onwards site			
		carbon heating.		baseline			
					1		
3.3	Heat	Review heating of all buildings	kgCO ² e	To complete	HDPs will	Green	Martin
	Decarbonisation	and identify appropriate low		HDPs for all	determine future		Kerrigan,
	Plans	carbon solutions by 2025,		fossil fuel	pipeline of		Property
		measures to be implemented by		heated sites	investment in		services /
		2030 to achieve net zero.		(10) by 2024	council buildings		Kate Bell,
					and help to secure		Climate
					capital funding.		Change.

Transport – Council's direct and indirect GHG emissions

The Council lease and operate a fleet of 84 vehicles which deliver the council's housing repair services, as well as community support, environmental health and parking services. Lease vehicles which are controlled by the council are considered scope 1 emissions.

In addition the Council have a contract to deliver the Council's refuse, recycling and street cleansing services which requires 11 refuse vehicles and 16 vans and account for 65% of total fleet emissions due to their size and high mileage. As these are owned and managed by a third party contractor they are classed as scope 3 emissions. Most vehicles are diesel powered, with two electric vehicles used by





the parking services team and the mayor's office. The common decarbonisation pathway for transport is electrification, and the share of electric vehicles in the Council's fleet will have to grow to achieve decarbonisation targets over the next 10 years.

Overall target to reduce CO2 emissions from Council/staff travel by 73% by 2025 and aspirational target of 90% by 2030 (full details to be included in the 2025-2030 version of the Decarbonisation Plan).

Overall target to reduce CO2 emissions from Refuse fleet by 60% by 2030.

Annual Target for transport 5%

Annual percentage reduction of Green House Gas emissions from transport since 2018 - 12.6% Total reduction since 2018 – 63%

Year			Kg CO2 e		Total Perce	entage +/-		
18/19 Baseline	Со	uncil/Staff Travel	256,427					
	Re	fuse vehicles	382,483					
19/20	Со	uncil/Staff Travel	145,432		-439	%		
	Re	fuse vehicles	377,702		-1%	•		
20/21	Со	uncil/Staff Travel	93 <i>,</i> 766		-639	%		
	Re	fuse vehicles	370,702		-3%			
21/22	Council/Staff Travel		109,295		-57%			
	Re	fuse vehicles	365,795		-4%			
22/23	Со	uncil/Staff Travel	107,523		-589	%		
	Re	fuse vehicles	365,456		-5%			
Priority Objective	9	Actions	Measure	Target and	d	Outcome	RAGB	Responsible
				timescale				Service Area
Agile Working Pol	licy	Introduce Agile	Kg CO ² e	Redu	ce CO2	45% reduction of CO2 since	Blue	F. Trickett
		working practices to		emissic	ons from	baseline		Agile Working
		enable staff to work		electrici	ty at City			group



		from home, attend		Hall and Hamilton	18.19 211862		
		virtual meetings on a		House by 20% by	21.22 116490		
		long term basis.		2022 (42372 kg			
				CO ² e)			
				,			
4.2	Transition to ultra	Review Council fleet	Kg CO ² e	10% reduction on	61% CO2e reduction	Green	Matt Hillman,
	low emission fleet	contract and		fleet emissions	achieve since 2018,		Housing
	vehicles (ULEV)by	opportunity to		baseline by 2023.	exceeding target set.		Repair
	2030	increase the number		30% reduction by			Service
		of ultra low emission		2025			
		vehicles.			Working towards 60%		
				10% ULEVs within	ULEV's as part of the		
				the fleet by 2023	council's next fleet vehicle		
					lease. A review of EV		
				60% ULEVs within	infrastructure		
				the fleet by 2030	requirements is currently		
					underway.		
4.3	Trial new working	Introduce a new area	kgCO ² e	20% reduction on	Target Exceeded	Blue	Matt Hillman,
	practices for housing	based working for		CO ² e baseline in			Housing
	repair service	the housing repair		21/22	21/22		Repair
		service to improve			61% reduction		Service
		efficiency of repair					
		work and reduce					
		vehicle mileage.					
4.4	CoLC Staff Travel	Complete staff travel	Kg CO2e	Annual 5% reduction	2021/22 achieved a 39%	Green	Kate Bell/
	Plan(TP)	survey every 2 years		of CO ² e emissions	reduction of grey fleet		Travel Plan
				from grey fleet.	CO2e since 18/19, annual		Working
		Review and update			reduction of 7.8% currently		group (M.
		TP annually			exceeds the 5% target.		Souter,



CITY OF IN Together, let's deliver Lincoln's ambitious future

							T Decelor
							T.Beesley,
		Deliver new					H.Carmicheal)
		sustainable travel					
		initiatives					
4.5	Working with Refuse	Review of refuse	Kg Co2 e	TBC following tende	r exercise, applications due	Blue	C.Bird,
	contractor to reduce	contract and		May 2023, to be	awarding contract July.		Community
	refuse fleet vehicle	opportunity for					Services
	emissions.	introducing fuel					
		efficient vehicles					

Transport – City Wide

Green house gas emissions from vehicles travelling within the City of Lincoln local authority area are not counted as part of the council's own emissions. However we have decided to include citywide transport emissions in this action plan as the council has some influence on decarbonising transport within the city, as a Local Planning Authority, provider of parking provision, through owing and managing the Lincoln Transport Hub and its ability to support active travel initiatives and electric vehicle charging infrastructure.

The Council is not responsible for highways infrastructure such as cycle routes and bus lanes which is the responsibility of Lincolnshire County Council. More detailed information about sustainable transport and aims to encourage people to use non motorised forms of transport can be found in the Lincoln transport strategy - Lincolnshire County Council.

Annual percentage reduction of Green House Gas emissions since 2018 - 9.2%



Together, let's deliver T Lincoln's ambitious future

	Year		Carbon I kilotons	Carbon Dioxide equivalent in kilotons				Percentage +/- 2018 baseline		
	2018		67 kt CO	67 kt CO2						
	2019		65 kt CO2			-3%				
	2020)20				-18%				
	2021 (latest available data)		67kt CO	2		-0%				
	Priority Objective	Action	Measure	Target and timescale	Outcom	ne	RAG	Responsible service area		
5.1	Ensure Lincoln is Electric Vehicle ready	Work with Lincolnshire Highways Authority to secure ORCS funding for EV charge points for use by city centre residents without access to off road parking.	No of EV charge points (EVCP)	100 EVCPs by 2025	72 EVCP 2023 au further planned 2024	nd 50 by	Green	Rod Williamson, Parking Services/Kate Bell, Climate Change Manager		
.2	Let's make walking, cycling and the use of public transport the best and favourite way to move around Lincoln (V 2025	Launch the online Lincoln sustainable toolkit. Work with Lincolnshire County Council to secure funding for cycling infrastructure and secure	Proportion of people walking and cycling once per	1% increase on 2016 data (76.4) by 2025	4% decre (73) in 20 Furthe improvem to cycle v	022. er nents	Green	Kate Bell, Climate Change with support of Major Developments and LCC Highways to secure		



Together, let's deliver Lincoln's ambitious future

					resourced as	
					part of Lincoln	
					Town Deal.	
					£20m secured	
					for new bridge	
					to allow a new	
					road,	
					pedestrian and	
					cycleway to	
					make	
					travelling by	
					bike and on	
					foot into	
					Lincoln centre	
					from	
					residential	
					areas south of	
					Lincoln safer.	
			City tCO ² e	2%	17% reduction	
			Transport	reduction	achieved in	
				on 18/19	2020	
				baseline by		
				2025		
<u> </u>						



Together, let's deliver Lincoln's ambitious future



5.3 Work with our Prepare Cycling and Walking tCO2 e 2% 17% reduction Blue Kate Bell through strategic partners on Network Plans to identify priority reduction achieved liaison with the routes for investment for 2020-(2020 data⁴) the Lincoln Transport of city wide Lincoln Transport Taskforce to deliver 2025 Board/LCC CO2e on 2018 level the Lincoln Transport Highways Strategy.

	Waste - Council Offices Waste and recycling is produced calculated based on the voluced services are purchased by the Annual percentage reduction Total reduction since 2018 -	ume and ty le council. In of Greer	pe of waste. The e	missions from was	te is categoris	ed as scope 3 because wa			
F	Year		Kg CO2 e		Total Perc	entage +/-			
F	18/19 Baseline		5887			0			
Ī	19/20		1539		-74%				
	20/21		844		-85%				
Ē	21/22		416		-93%				
Ī	22/23		832						
	Priority Objective		Action	Measure	Target and	Outcome	RAGB	Responsible	
					timescale			service area	
L	Reuse and recycle all IT	IT Recycl	ng Contract	kg CO ₂ e	All IT waste	Contract in place to	Blue	Neil Stait, IT	
	waste where possible.				to be	collect IT equipment,		Services.	
					reused or	clean and fully			

⁴ https://assets.publishing.service.gov.uk/government/uploads/system/uploads/attachment_data/file/1086980/UK-local-authority-ghg-emissions-2020.xlsx Reviewed and updated July 2023 by Kate Bell





Promote recycling in offices to reduce waste.	Ensure all office communal areas have access to recycling for plastic, cans and glass. Reduce, reuse and recycle paper waste Undertake an audit of general waste and recycling bins to establish content and extent of contamination.	Kg CO2e	recycled by 2025 50% reduction in CO2e from office waste by 2025	refurbished prior to being re-sold for personal or business use. In 2021/22 there was a 93% CO2e reduction from office waste. Seek to maintain this through revised working practices.	Green	Martin Kerrigan, Property services /Sam Redgate, Community Services
Review of Housing Repair Service to identify opportunities to reduce waste materials.	Research and Development group set up to identify the next generation of materials and products within the housing stock.	kgCO2e	0% landfillec waste.	Reduce overall volume of household waste and all waste to be recycle/Reuse Derived Fuel.	Green	Matt Hillman, Housing repair Service



Together, let's deliver Lincoln's ambitious future

Water - Council Offices

Water is used within council office buildings and recorded on a quarterly basis and the carbon emissions are calculated for supply and treatment of waste water. For the year 2020/21 the BEIS GHG calculations for water supply and treatment were adjusted to ensure they were providing a more accurate reflection of emissions and this resulted in the significant reduction in emissions the following year. The emissions from water is categorised as scope 3 because water is purchased by the council.

Annual percentage reduction of Green House Gas emissions from water since 2018 - 15%

	Total reduction since 2018 – 74%%							
	Year		Kg CO2e		Total Perc	centage +/-		
	18/19 Baseline		11,679					
	19/20		9,718		-17%			
	20/21		3558		-69%			
	21/22		2837		-66%			
	22/23		1858		-74%			
6	Priority Objective		Action	Measure	Target and timescale	Outcome	RAGB	Responsible service area
6.1	Reduce waste water.	Reduce v	Push taps installed. Reduce volume of water for flushing toilets. Low water shower heads.		To reduce water usage by 50% by 2025	Reduce water	Blue	Martin Kerrigan, Property services
	Promote efficient water usage. Coms messages promoting 4- 5 min showers.		Kg CO ² e	As above	Reduce Water.	Green	Sam Redgate, Communications	

Total reduction since 2018 – 74%%



Lincoln COUNCIL Together, let's deliver

	health of our future economy. Lincoln ha	coln's natural environment and enhance it is 47 Local Wildlife Sites, making up 740 h uestrate carbon, act as shade reducing the	ectares and acc	count for 21%	of the land,	including grassland,
7	Priority Objective	Action	Measure	Target	RAG	Responsible Service
						area
7.1	Maintain and enhance biodiversity, green spaces, woodlands, wetlands in the City.	Complete audit of local wildlife sites. Brayford Pool Environment Plan	ТВС	TBC	Green	Community Services/ Planning Policy/Development Management
		CoLC Rewilding programme				
7.2	Boultham Park Restoration Project	Improving the water quality of the lake Improvements to the biodiversity of the plants and wildlife	NA	NA	Blue	C. Bird with Linkage Trust
		Restoring the lake banks.				
	Biodiversity Net Gain Project	£12k funding secured from the Local Government Association and	ТВС	ТВС		Kate Bell, Climate Change and Toby

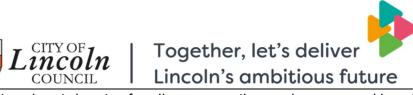




Together, let's deliver Lincoln's ambitious future

		UCL for a join City of Lincoln			Forbes Turner, Plannin
		Council and University of Lincoln			policy
		project to establish a Biodiversity			
		Net Gain mapping tool for Lincoln			
		to highlight opportunities for			
		enhancement.			
		Deliver a community engagement			
		campaign to raise awareness about			
		the value of biodiversity and			
		carbon assets in the city.			
	Prepare and deliver an	Work with the EA, Canal and Rivers	TBC	ТВС	Toby Forbes Turner,
	Environmental Plan for the Brayford	Trust and UoL to develop and			Planning Policy.
	Pool	implement an environmental plan			
		to improve biodiversity			
		opportunities on the Brayford Pool			
.3	Climate Adaptation and resilience	Work with our partners on the	NA	Due to be	Kate Bell, Climate Chang
		Lincoln climate Commission to		complete in	
		prepare a climate adaptation and		Summer	
		resilience Strategy		2023	
3	The Built Environment				
	The City of Lincoln Council is responsi	ble for various aspects of the built envi	ironment t	hrough the planni	ing process as well as the
	Council's New Homes Programme. D	omestic properties in Lincoln make up	35% of Line	coln's total emissi	ons and so if we are to meet
	a net zero target for the whole city, a	Il new homes need to be 'zero carbon.'	'It is also i	mportant to take	into account the embodied
		sure new housing developments are 'cl			





	The Council are committe	0	0	uncil owned	or managed housir	ng which	will be built to a high
	energy efficiency perform Priority Objective	ance or operationall Action	y net zero standard. Outcome	Measure	Target and timescale	RAG B	Responsible Service area
8.1	Raise the standard of all existing council homes to an average EPC 'C' rating by 2022 and all council homes to a 'C' by 2030.	Prepare a new 30yr HRA Business Plan to include a commitment the energy performance of Council homes. Undertake Retrofit Assessments for various property types. Establish cost for works and include in the 30yr business plan.	Improve the energy efficiency of all council homes. Estimated cost of works for remaining D rated properties based on completed retrofit assessments is £17.3m	EPC	To achieve an average C rating by 2022 To achieve a 100% C rating by 2030	Gree	Matt Hillman (project lead) and project team includes:- Kevin Bowring, Investment Manager Kate Bell, Climate Manager Paula Burton, Housing Strategy Manager Social Housing Retrofit Programme allocated 1 FTE
8.2	Deliver new homes on the Hermit St site to a high energy efficient standard.	10 new council homes on Hermit Street	Achieve a 20% carbon uplift on current Building	EPC	To achieve an 'A' rating on completion of the project		Project Lead Jenny Crane, Major Developments (0.3FTE)





Together, let's deliver Lincoln's ambitious future

		Regulation requirements. Includes:- -EV charge points for each property. -Sustainable Urban Drainage -Mechanical Heat Recovery.		(estimate Summer 2024)		Project Team Yvonne Fox, Marie Smyth, Keving Bowring, Kate Bell. Project allocated 1 FTE
8.3	Deliver new homes on the Rookery Lane site to a high energy efficient standard.	Achieve a 20% carbon uplift on current Building Regulation requirements. Includes:- -Low Carbon Heating - Solar PV -EV charge points for each property -Sustainable Urban Drainage -Mechanical Heat Recovery.	EPC	To achieve a 'A' rating on completion of the project (Spring 2023)	Blue	Maria Clayton, Capital Projects Manager, Major Developments. Project allocated 0.3 FTE





Together, let's deliver T Lincoln's ambitious future

					1		
8.3	All new Council Homes	Review	Raise the standard of	EPC	To achieve an A	Com	Project Leads Kate Ellis
	to be 'zero carbon'	opportunities for	all new council		rating on all	menc	and Daren Turner
	ready.	ensuring the	homes to an EPC 'A'		new homes	е	
		council's new	rating by 2030		completed from	2022	
		homes are net			2024 onwards	/23	
		zero carbon or 'A'	Commence zero				
		rated.	carbon ready homes				
8.4	Consider deep retrofit	Commence	Identify solutions to	EPC	To achieve an A	Amb	Matt Hillman (project
	solutions to raise the	retrofit trials	retrofit 'hard to		rating on all	er	lead) and project team
	EPC of existing Council	(subject to	treat' homes to the		council homes		includes:-
	homes.	funding)	net zero standard.		from 2030		Kevin Bowring,
					onwards.		Investment Manager
							Kate Bell, Climate
							Manager
							Paula Burton, Housing
							Strategy Manager
							Ducient allocated 1 FTF
0.5							Project allocated 1 FTE
8.5	Central Lincolnshire	CLLP review	Adopt new policies	Citywide	New climate	Blue	Toby Forbes Turner,
	Local Plan (CLLP) review	underway	related to climate	CO2	policies in the		Planning Policy
			change.		Local Plan to be		Manager working
					adopted by		alongside the Central
					Spring 2023.		Lincolnshire Local Plan
					200 //		Team.
8.6	Affordable Warmth	Prepare	Reduce fuel poverty	No of	200 Homes to have received retrofit	Gree	Resources allocated to deliver the Sustainable
	Strategy	Affordable	and raise the	Househol	measures by Sept	n	Warmth Programme:-
		Warmth Strategy	standard of private	ds	2023.		wainin riogiaiiiiie
			housing	received			
				retrofit			



Together, let's deliver Lincoln's ambitious future

